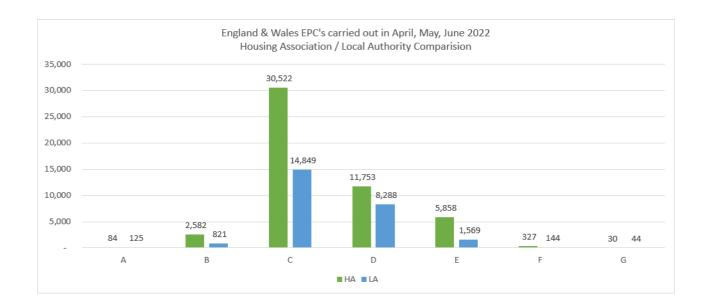
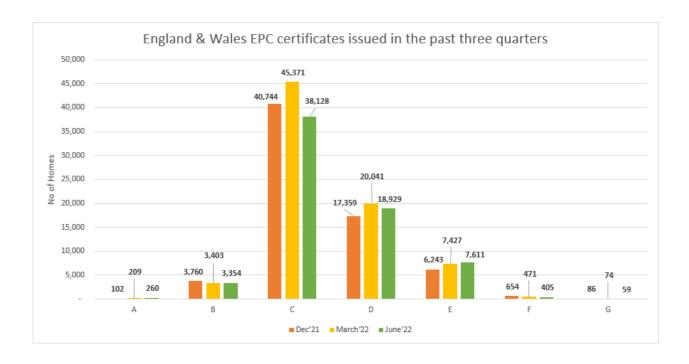
Locarla Properties Overview

Locarla is an online platform of business intelligence information and data, built for RMI & Construction companies working in the public sector. We specialise in Social Housing. We excel at tenders & contract award data.

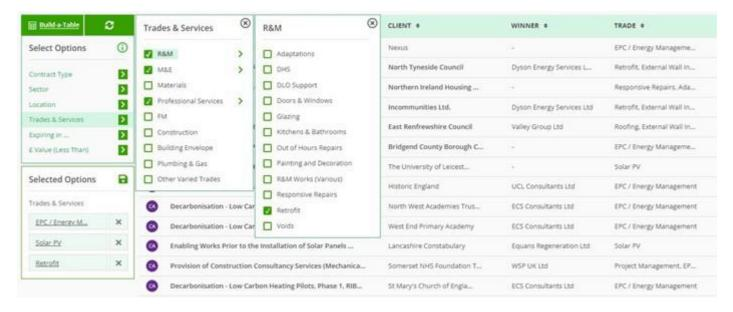
We provide a data service to companies, with products and services to sell to Housing Associations & Local Authorities, and to the organisations we collect data on.

We first started working with EPC data in 2020 when we scrubbed 4.6M Land Registry titles against the EPC register and built software to view and manipulate the resulting database. Our EPC data is updated four times a year.

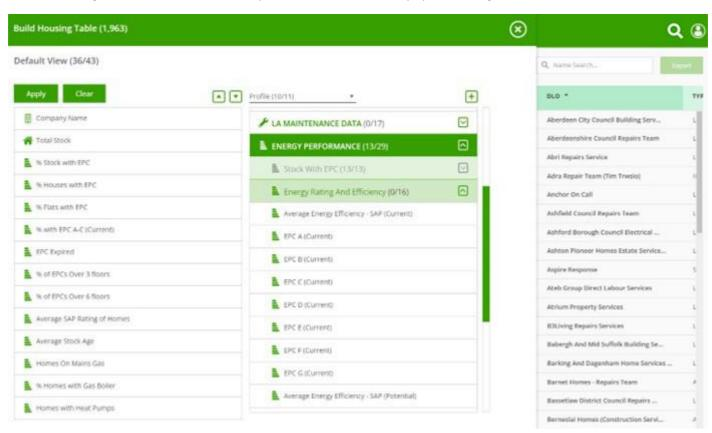




It starts with how we manage tenders and awards. We don't use CPVs, but read (by a human), and re-categorize each one by Trade and/or Service. Each notice is stripped of data and the information is fed into our database. Clients can then use the filters and keyword searches to only view notices they are specifically interested in.



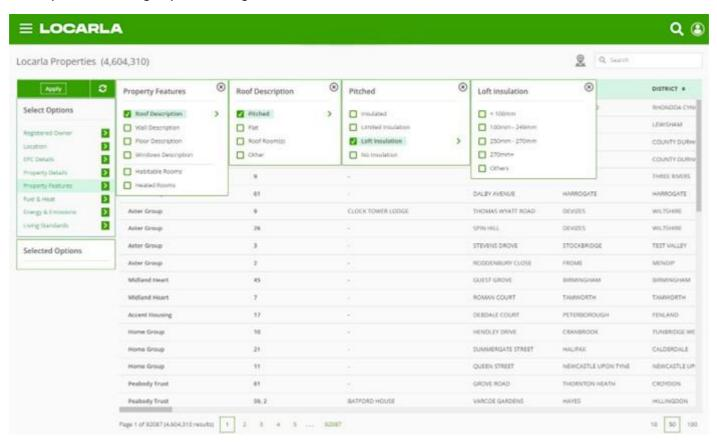
In our 'Housing' table clients can choose up to 292 fields of data to populate the grid, 29 of these are EPC related.



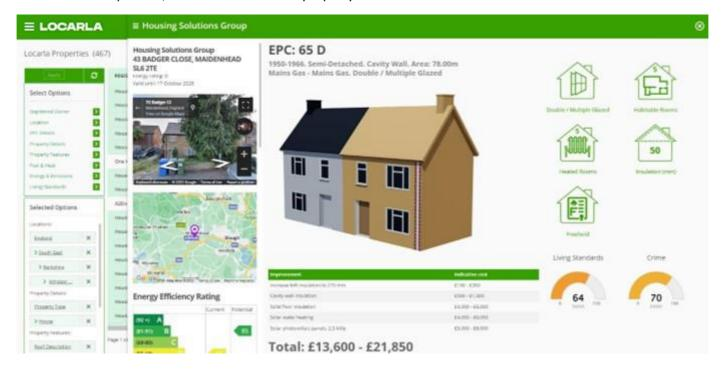
Land Registry and EPC data is combined to analyse the condition of the housing stock for each organisation.



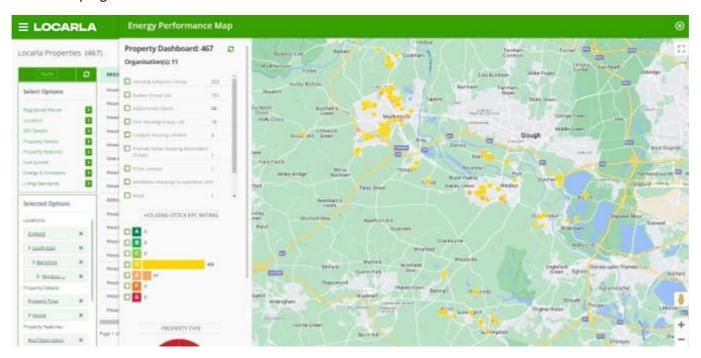
We map 4.6M Land Registry titles in England & Wales.



Where an EPC is present, clients can look at the property in more detail.



There are 40+ fields of information in the EPC we can use to quickly filter the most suitable, or unsuitable, properties for retrofit programmes.



We regularly produce statistics and analysis from our EPC updates.

Housing Associations issuing the most EPCs as	a % of their stock (April 202)	2 - March 2023)		LOCARLA
Housing Association	EPCs Issued (April 2022 - March 2023)	Total Stock	Group Stock	EPCs Issued as a % of Stock
Platform Housing Limited	8,031	39,716	39,718	20.22%
Home Group	7,571	44,329	48,291	15.68%
Sovereign Housing Association Limited	7,443	48,848	48,848	15.24%
Anchor	6,609	39,369	39,369	16.79%
Midland Heart	5,848	28,290	28,290	20.67%
Clarion Housing Association	5,537	99,297	99,297	5.58%
Aster Group	5,223	30,006	32,430	16.11%
Southern Housing	4,245	61,393	61,902	6.86%
Together Housing Group	4,146	35,779	35,779	11.59%
VIVID	3,969	26,270	26,270	15.11%
Wythenshawe Community Housing Group (WCHG)	3,837	13,388	13,388	28.66%
Riverside	3,524	51,159	63,818	5.52%
Accent Housing	3,521	17,806	17,806	19.77%
Gentoo Group Ltd.	3,429	28,701	28,701	11.95%
Red Kite Community Housing Ltd.	3,220	5,555	5,555	57.97%
Sanctuary Housing Association	3,165	68,218	90,502	3.5%
Thirteen Group	2,995	33,396	33,396	8.97%
L&Q Group	2,794	66,180	75,087	3.72%
Peabody Trust	2,198	44,576	79,757	2.76%
Flagship Housing Group	2,188	29,458	32,131	6.81%

About Us: https://www.locarla.com/aboutus/

Our Licences & Pricing: https://www.locarla.com/pricing

We would welcome the opportunity to show you the Locarla platform in an online demo. If this is something of interest, please get in touch with amy.fitt@locarla.com